

A letter to shareholders

We are pleased to report a strong second quarter. We made critical technological progress toward commercial deployment across multiple fronts: we achieved a significant milestone with the launch and successful demonstration of our Fault Management System, and we introduced a suite of new driving capabilities in our Beta 3.0 release that improved the Aurora Driver's performance on surface streets, ramps, highways, and construction zones. We also expanded our commercial operations with FedEx, launched new pilots with Werner and Schneider, and made significant progress with our OEM partners on their respective driverless platforms.



LOOKING AHEAD

A roadmap of critical milestones

We see a clear path to a driverless future and recognize the value in providing a more tangible way to measure our progress toward the commercial launch of our autonomous trucking product, Aurora Horizon, for all of our stakeholders. Today we're introducing our roadmap that outlines progress we have made this year and the work that remains between now and our planned commercial launch across the key components and dependencies of our business - the Aurora Driver, operations, and the vehicle platforms - that are necessary to bring this product to market.

For the balance of 2022 and the first quarter of 2023, our technical development work will focus on releasing the remaining capabilities that we expect the Aurora Driver will require on our launch lanes. We expect the Aurora Driver to be feature complete by the end of the first quarter of 2023. This means we will have implemented all of the capabilities necessary for launch and will have removed all policy interventions. As a reminder, we define a policy intervention as an action our operators take to preemptively disengage the Aurora Driver when we know it is not yet capable of confidently navigating a particular scenario.

Throughout development and once the Aurora Driver is feature complete, we expect to continue validation and the compilation of evidence for our commercial launch safety case. When the Aurora Driver is feature complete, we expect to begin sharing a quantified measure of the Aurora Driver's autonomy performance quarterly to show our progress toward achieving the critical milestone of the Aurora Driver being commercial-ready at the end of 2023. We look forward to outlining this autonomy performance framework at our upcoming Analyst & Investor Day in September.



- * Aurora Driver Feature Complete is defined as having implemented all of the capabilities necessary for launch and all policy interventions removed.
- ** Aurora Driver Ready is defined as validation complete and Aurora Driver Safety Case closed.
- *** Hardened driverless hardware is engineered for extreme environments and enhanced reliability.



Aurora Driver

Operations

AURORA DRIVER

Continuing to advance toward commercial readiness

Earlier this year, we committed to demonstrating our Fault Management System (FMS), which is the Aurora Driver's ability to detect system issues and respond safely without any human involvement, during the third quarter. Notably, this involved design, implementation and validation of over 1,000 requirements and thanks to the incredible dedication of our team, we achieved this critical milestone a quarter ahead of schedule, and demonstrated it on Aurora Driver-powered trucks operating at highway speeds. We achieved this milestone while also making rapid advances across a range of technological areas critical for commercial deployment.

Aurora's FMS is designed to actively monitor the health of the vehicle, including the self-driving software, sensors, and on-board computer. This is a critical capability for safely operating without onboard vehicle operators; meeting the rigorous requirements of Aurora's Safety Case Framework; and ultimately scaling our autonomous vehicle fleets broadly. As Aurora prepares to launch its commercial products, this FMS architecture will advance to recognize and respond to additional system issues while on the road.



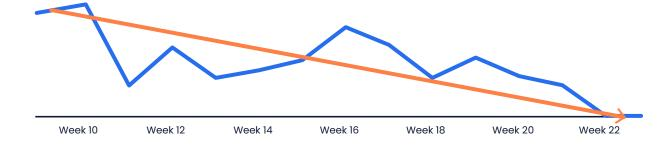


During the second quarter, we also released Aurora Driver Beta 3.0, continuing on our commitment to deliver quarterly technical updates that advance the Aurora Driver toward commercial readiness. This update focuses on end-to-end autonomous operations between Aurora's terminals and shows how the Aurora Driver can safely navigate increasingly complex and critical situations that are necessary for the deployment of our commercial trucking product. Beta 3.0 advancements include navigating complex surface streets between terminals and highways, and safely handling long downhill-grades, using engine braking to avoid excessive wear and the danger that comes from overheating brake pads.

During the third quarter, we plan to launch capabilities that include identifying and responding to debris in the roadway and navigating even more complex construction zones, including the detection of lane markings that have shifted. This puts us on the path to complete the balance of capabilities for the Aurora Driver to be feature complete by the end of the first quarter of 2023.

While we are bringing new capabilities online, we are simultaneously improving our performance on existing capabilities. Over the course of the second quarter, we drove a significant improvement in required vehicle operator interventions for localization (the ability for the Aurora Driver to know its precise location) issues on the Fort Worth to El Paso lane as depicted in the chart below, with no interventions seen in the final weeks of the quarter. This improvement stemmed from advancements in the Aurora Atlas (our HD mapping system) and the Aurora Driver that enable our vehicles to better adapt between using lane markings and geometric data to precisely position itself. These developments make the Aurora Driver's performance more robust in construction zones and highway segments with few distinct road features (e.g. signs and off-ramps), as well as long stretches through areas of rapidly growing vegetation. These attributes are common on rural routes like Fort Worth to El Paso.

REQUIRED INTERVENTIONS DUE TO LOCALIZATION ISSUES





AURORA HORIZON

Strengthening the foundation for commercial operations

Customers in the freight ecosystem recognize the progress we are making both with respect to advancing our technology, and building the operational strength and infrastructure to commercialize Aurora Horizon. During the second quarter, we doubled our commercial miles driven across our pilots and lanes, and also saw improved autonomy performance, compared to the first quarter, further progressing the Aurora Driver toward commercial readiness.

"We continue to learn how to best integrate autonomous technology into the Uber Freight network through close collaboration with Aurora. We look forward to deepening our work in the months to come."

- LIOR RON, HEAD OF UBER FREIGHT



We launched our multi-phase commercial pilot with FedEx last year, first autonomously hauling FedEx loads (under the supervision of vehicle operators) between Dallas and Houston. Earlier this year, and notably ahead of schedule, we further expanded our collaboration with FedEx, growing our pilot to include the 600-mile Fort Worth to El Paso lane. We're currently autonomously hauling FedEx loads daily between Dallas and Houston and weekly between Fort Worth and El Paso.



Demonstrating our autonomous technology through this pilot is one key aspect. Equally as important, we are operating this pilot in a commercially-representative manner, which means FedEx expects these vehicles to perform to its exacting requirements for scheduling, drop and hook trailer operations, and on-time delivery. We're pleased to report that across each dimension, our pilot fleet has delivered. To date, this pilot has allowed both Aurora and FedEx to refine our operations and prepare for future growth. We are proud of our performance since the launch of the pilot through the second quarter; we have delivered over 335 loads over 80,000 cumulative miles, 100% on-time with no cancellations*. With each

"We recently announced the expansion of our autonomous linehaul pilot with Aurora and we look forward to our continued work together as we test the integration of autonomous technology into our operations."

 REBECCA YEUNG, CORPORATE VICE PRESIDENT, OPERATIONS SCIENCE & ADVANCED TECHNOLOGY FEDEX CORPORATION

trip, the Aurora Driver is providing thousands of FedEx customers with packages that were autonomously transported. We look forward to our continued work together as FedEx further integrates autonomous technology into their operations to build a robust network of human drivers and autonomous solutions to respond to growing customer demand.



^{*} Excludes minimal cancellations due to safety (extreme weather conditions deemed unsafe for any driver).

This week, we are launching our fourth pilot. Aurora Driver-powered trucks will autonomously haul freight (under the supervision of vehicle operators) for Schneider National, one of the industry's largest multimodal transportation providers. The multiphase pilot will begin with weekly autonomous hauls on the Dallas to Houston lane, and we expect to increase the frequency as our relationship expands. This pilot reflects an important step for Schneider toward understanding how to incorporate autonomous trucks into its fleet to improve efficiencies and address the growing demand to move goods.

For the balance of 2022, we expect to continue to scale up the loads we are autonomously hauling in our pilots. By the end of the year, we plan to begin sharing initial allocations of our launch capacity with our customers.

The breadth and diversity of our customer pilot programs, including FedEx, the largest less-than-truckload (LTL) freight carrier in the United States, Werner, a top five full truckload (FTL) carrier, Schneider, one of the largest multimodal carriers, and Uber Freight, a significant freight broker, sets us apart in the autonomous freight space. Through our strong execution on our pilot programs, we are continuing to build trust and credibility in the industry. We believe the strength of these customer relationships position us for an effective driverless launch when our technology is sufficiently mature to meet our rigorous safety standards and the requisite truck platforms are ready.




AURORA DRIVERLESS TRUCKS

Vehicle platform progress

We continue to make significant progress with both Paccar and Volvo Trucks in the preparation of scalable, autonomy-enabled truck platforms. Working in close partnership, our teams have defined product requirements, aligned on detailed technical requirements, selected and awarded key component suppliers, designed key interfaces between the Aurora Driver and the vehicle platform, and built initial prototypes. While progress has been strong, these programs are not immune to recent industry challenges.

Taking into account current supply chain constraints, we now expect the delivery of scalable, autonomy-enabled truck platforms* in the first half of 2024. While this program timing is later than we had originally expected, we see the recent awarding of key supplier contracts as a major point of schedule risk reduction in these programs. With the delivery of the truck platforms, we expect to be able to complete upfit, bringup, and final validation of the integration of the Aurora Driver with the truck platform in preparation for release of a scalable trucking product by the end of 2024.

^{*} Scalable, autonomy-enabled class 8 truck platforms include new or enhanced control interfaces, braking, steering, and power systems to achieve the reliability needed for safe driverless operations.



Advancing our mission

Our first priority, and where we are focusing our capital, is the commercialization of Aurora Horizon. We continue to expect Aurora Connect, our product for the ridehailing market, to follow the launch of Aurora Horizon. We expect disciplined focus and prioritization to help extend our cash runway to mid-2024.

Remaining laser-focused on our plan and executing on what we can control is imperative in the current environment. We look forward to showing the world what the Aurora Driver can do as we remain firmly committed to our mission to deliver the benefits of self-driving technology safely, quickly, and broadly.

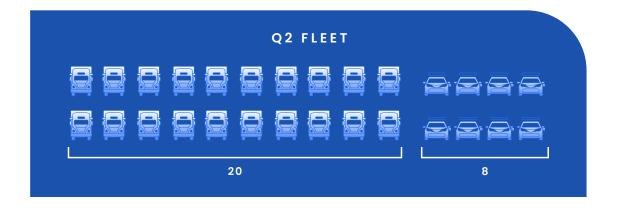
To our world-class team, partners, and investors who are riding along with us, thank you for your continued support.

Chris Urmson
CEO & Co-founder

Aurora

From the desk of our CFO

We recognized approximately \$21 million in collaboration revenue during the second quarter of 2022, and \$145 million cumulative to-date, for development work associated with our agreement with Toyota. We completed the build of the Toyota Sienna vehicles associated with this agreement, bringing our fleet size to eight Toyota Sienna vehicles, along with 20 trucks. While our first priority is commercialization of Aurora Horizon, we believe this work and other long-lead efforts will springload us for the eventual launch of Aurora Connect.



During the second quarter of 2022, our market capitalization declined below our carrying value of net assets, triggering a \$1 billion non-cash reduction in the carrying value of goodwill. There is no change to our outlook for the businesses Aurora has acquired nor how we expect them to contribute to our commercialization.

Including the reduction in the carrying value of goodwill and \$46 million in stock-based compensation (SBC), operating expenses totaled \$1.2 billion. Excluding these non-cash expenses, operating expenses were \$171 million, reflecting \$142 million in R&D, primarily comprised of personnel costs as we continue to invest in our industry-leading autonomy work, and approximately \$29 million in SG&A.

We used approximately \$90 million in operating cash and \$4 million in capital expenditures. We ended the second quarter with a very strong balance sheet, including \$1.4 billion in cash and short-term investments, enabling us to continue to develop the Aurora Driver for commercial deployment at scale.



Mr.

Richard Tame CFO



Cautionary Statement Regarding Forward-Looking Statements

This investor letter contains certain forward-looking statements within the meaning of the federal securities laws. All statements contained in this investor letter that do not relate to matters of historical fact should be considered forward-looking statements, including but not limited to, those statements around the timing of availability of an autonomy-enabled truck platform, our ability to achieve certain milestones around the development and commercialization of the Aurora Driver on the timeframe we expect or at all, potential opportunities with our partners and pilot customers, and our expected cash runway. These statements are based on management's current assumptions and are neither promises nor guarantees, but involve known and unknown risks, uncertainties and other important factors that may cause our actual results, performance or achievements to be materially different from any future results, performance or achievements expressed or implied by the forwardlooking statements. For factors that could cause actual results to differ materially from the forward-looking statements in this investor letter, please see the risks and uncertainties identified under the heading "Risk Factors" section of Aurora Innovation, Inc.'s ("Aurora") Quarterly Report on Form 10-Q for the quarter ended March 31, 2022, filed with the SEC on May 12, 2022, and other documents filed by Aurora from time to time with the SEC, which are accessible on the SEC website at www.sec.gov. All forward-looking statements reflect our beliefs and assumptions only as of the date of this investor letter. Aurora undertakes no obligation to update forward-looking statements to reflect future events or circumstances.

This shareholder letter also contains statistical data, estimates and forecasts that are based on independent industry publications, other publicly available information, or our internal sources. This information may be based on many assumptions and limitations, and you are cautioned not to give undue weight to such information. We have not independently verified the accuracy or completeness of the data contained in any industry publications or other publicly available information. Aurora does not undertake to update such data after the date of this presentation.

All third-party logos appearing in this shareholder letter are trademarks or registered trademarks of their respective holders. Any such appearance does not necessarily imply any affiliation with or endorsement of Aurora.



AURORA INNOVATION, INC.

Condensed Consolidated Balance Sheets (in thousands, except share data) (unaudited)

	June 30, 2022	D	ecember 31, 2021
Assets			
Current assets			
Cash and cash equivalents	\$ 549,411	\$	1,610,135
Restricted cash	280		280
Short-term investments	829,353		_
Contract asset	_		32,538
Related party receivable	_		10,726
Prepaid expenses and other current assets	 19,264		23,765
Total current assets	1,398,308		1,677,444
Property and equipment, net	93,165		93,517
Operating lease right-of-use assets	141,897		151,278
Restricted cash, long-term	16,100		15,832
Other assets	20,252		21,050
Acquisition related intangible assets	618,025		617,200
Goodwill	113,685		1,113,766
Total assets	\$ 2,401,432	\$	3,690,087
Liabilities and Stockholders' Equity			
Current liabilities			
Accounts payable	\$ 2,787	\$	7,901
Related party payables	950		540
Operating lease liabilities, current	11,399		12,274
Accrued expenses and other current liabilities	51,342		70,006
Total current liabilities	66,478		90,721
Operating lease liabilities, long-term	126,086		134,551
Deferred tax liabilities	3,905		3,905
Warrant liabilities	8,447		65,678
Earnout shares liability	3,923		52,380
Other long-term liabilities	2,639		1,150
Total liabilities	211,478		348,385
Stockholders' equity			
Common stock - \$0.00001 par value, 1,146,572,506 and 1,122,829,814 shares			
issued and outstanding as of June 30, 2022 and December 31, 2021, respectively	11		11
Additional paid-in capital	4,516,005		4,432,907
Accumulated other comprehensive loss	(3,861)		_
Accumulated deficit	 (2,322,201)		(1,091,216)
Total stockholders' equity	 2,189,954	_	3,341,702
Total liabilities and stockholders' equity	\$ 2,401,432	\$	3,690,087



AURORA INNOVATION, INC.
Condensed Consolidated Statements of Operations
(in thousands, except share and per share data)
(unaudited)

	Three Months Ended June 30,				Six Months Ended June 30,				
	2022		2021		2022			2021	
Collaboration revenue	\$	20,733	\$		\$	62,731	\$		
Operating expenses									
Research and development		183,785		159,812		337,875		318,921	
Selling, general and administrative		33,467		21,646		64,519		54,326	
Goodwill impairment		1,000,081				1,000,081			
Total operating expenses		1,217,333		181,458		1,402,475		373,247	
Loss from operations		(1,196,600)		(181,458)		(1,339,744)		(373,247)	
Other income (expense)									
Change in fair value of derivative liabilities		39,878		_		105,688		_	
Other income (expense), net		2,545		(353)		3,073		173	
Loss before income taxes		(1,154,177)		(181,811)		(1,230,983)		(373,074)	
Income tax expense (benefit)				1_		2		(2,643)	
Net loss	\$	(1,154,177)	\$	(181,812)	\$	(1,230,985)	\$	(370,431)	
Basic and diluted net loss per share	\$	(1.02)	\$	(0.34)	\$	(1.09)	\$	(0.72)	
Basic and diluted weighted-average shares outstanding	1,1	131,113,012	_	541,133,301	1,	129,118,006		512,608,940	



AURORA INNOVATION, INC. Condensed Consolidated Statements of Cash Flows (in thousands) (unaudited)

	Six Months Ended June 30,			
		2022	2021	
Cash flows from operating activities				
Net loss	\$	(1,230,985) \$	(370,431)	
Adjustment to reconcile net loss to net cash used in operating activities:				
Depreciation and amortization		11,357	7,146	
Reduction in the carrying amount of right-of-use assets		14,117	12,012	
Stock-based compensation		75,525	78,438	
Goodwill impairment		1,000,081	_	
Change in fair value of derivative liabilities		(105,688)	_	
Non-cash severance		_	7,873	
Change in deferred tax asset valuation allowance		_	(2,638)	
Other		966	2,106	
Changes in operating assets and liabilities:				
Contract assets		32,538	_	
Prepaid expenses and other current assets		16,835	1,847	
Other assets		(568)	(2,872)	
Accounts payable		(9,517)	(3,389)	
Operating lease liabilities		(12,384)	(14,553)	
Contract liabilities		91	50,000	
Accrued expenses and other current and non-current liabilities		(17,810)	(48,491)	
Net cash used in operating activities		(225,442)	(282,952)	
Cash flows from investing activities				
Purchases of property and equipment		(9,298)	(13,128)	
Net cash acquired in acquisitions		_	294,439	
Purchase of short-term investments		(966,063)	_	
Maturities of short-term investments		133,000	_	
Net cash (used in) provided by investing activities		(842,361)	281,311	
Cash flows from financing activities		, , ,		
Proceeds from issuance of common stock		8,580	2,246	
Proceeds from issuance of Series U-2 preferred stock, net		_	397,862	
Other		(1,233)	_	
Net cash provided by financing activities		7,347	400,108	
Net (decrease) increase in cash, cash equivalents, and restricted cash		(1,060,456)	398,467	
Cash, cash equivalents, and restricted cash at beginning of the period		1,626,247	399,828	
Cash, cash equivalents, and restricted cash at end of the period	\$	565,791 \$	798,295	



AURORA INNOVATION, INC.

Non-GAAP Financial Information (in thousands) (unaudited)

The following table reconciles our as reported U.S. GAAP net loss to Non-GAAP adjusted EBITDA.

	Three Months Ended June 30,				Six Months Ended June 30,				
		2022		2021		2022		2021	
Net loss	\$	(1,154,177)	\$	(181,812)	\$	(1,230,985)	\$	(370,431)	
Income tax expense (benefit)		_		1		2		(2,643)	
Depreciation and amortization		5,571		1,151		11,357		7,146	
Change in fair value of derivative liabilities		(39,878)		_		(105,688)		_	
Stock-based compensation		46,278		41,543		75,525		78,438	
Non-cash severance		_		_		_		7,873	
Goodwill impairment		1,000,081		_		1,000,081		_	
Other (income) expense, net		(2,545)		353		(3,073)		(173)	
Adjusted EBITDA	\$	(144,670)	\$	(138,764)	\$	(252,781)	\$	(279,790)	
Reconciliation of stock-based compensation									
Employee equity plans	\$	46,278	\$	5,942	\$	69,325	\$	13,444	
Related party grants [1]				35,601		6,200		64,994	
Total	\$	46,278	\$	41,543	\$	75,525	\$	78,438	

^[1] Stock-based compensation for awards from a related party for employees previously employed by Uber ATG.

Use of Non-GAAP Financial Information

Our Non-GAAP Adjusted EBITDA excludes certain items we believe are not representative of continuing operations due to their non-recurring or non-cash nature. We believe Non-GAAP Adjusted EBITDA provides greater transparency to key metrics used by management in its evaluation of ongoing operations which allows investors to better evaluate our operating results.

We define Adjusted EBITDA as net loss, the most directly comparable financial measure calculated in accordance with U.S. GAAP, adjusted to exclude the impacts of (i) income tax expense (benefit), (ii) depreciation and amortization, (iii) non-cash changes in fair value of derivative liabilities, (iv) stock-based compensation expense, (v) non-cash severance expense, (vi) goodwill impairment, and (vii) other non-operating income and expenses.

Aurora's operating results in the same manner as management. However, Adjusted EBITDA is not a financial measure calculated in accordance with U.S. GAAP and should not be considered as a substitute for or superior to net loss, operating loss, or any other operating performance measure, which are calculated in accordance with U.S. GAAP. Using any such financial measure to analyze Aurora's business would have material limitations because the calculations are based on the subjective determination of management regarding the nature and classification of events and circumstances that investors may find significant because they exclude significant expenses that are required by U.S. GAAP to be recorded in Aurora's financial measures. In addition, although other companies in Aurora's industry may report measures titled Adjusted EBITDA, such financial measures may be calculated differently from how Aurora calculates such financial measures, which reduces their overall usefulness as comparative measures.

